

SIGIL

Classifying Workload Communication

Mike Lui PhD student - Drexel University

Dr. Siddharth Nilakantan Nvidia Graduated - Drexel University Dr. Baris Taskin Associate Professor - Drexel University

Dr. Mark Hempstead Associate Professor - Tufts University

Sigil Release

Official Website

<u>http://dpac.ece.drexel.edu/current-research-projects/sigil/</u>

Contact: michael.d.lui@drexel.edu

Related Publications

- "Platform-independent Analysis of Function-level Communication in Workloads", Siddharth Nilakantan and Mark Hempstead, IISWC 2013
- "Metrics for Early-Stage Modeling of Many-Accelerator Architectures", Siddharth Nilakantan, Steven Battle and Mark Hempstead, CAL July-Dec 2012



Getting Sigil



- 3
- Available open source
 - □git clone <u>https://github.com/snilakan/Sigil</u>
 - Documentation included
- Tested and validated in Linux
 - Officially tested distros: CentOS6, Ubuntu 12.04 LTS, Ubuntu 14.04 LTS
 - Supported by any system supported by Valgrind
 (3.10.1)





Accelerator Selection Problem

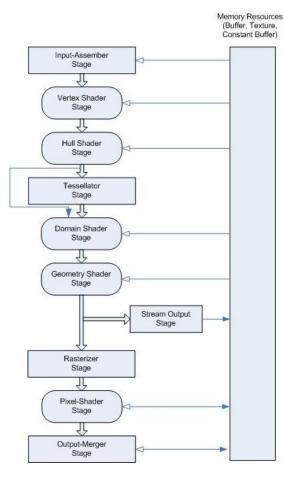
Example

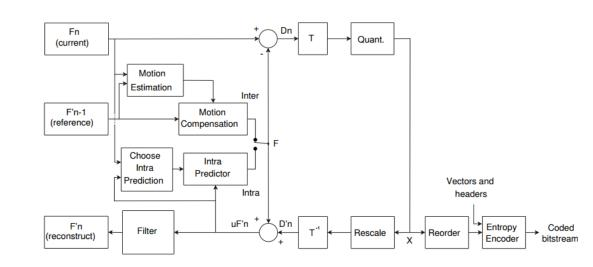
- □ Sigil Overview
- Sigil Methodology for Accelerator Selection
- Partitioning Example
- Building and Running Sigil

Motivational Applications



Pipelined parallel apps typically chosen for HW acceleration



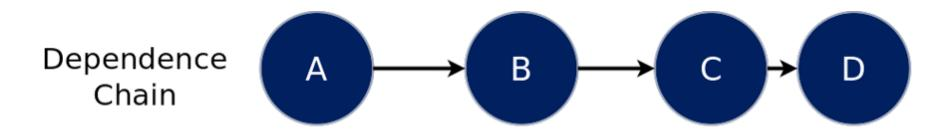




□ Which functions to accelerate?

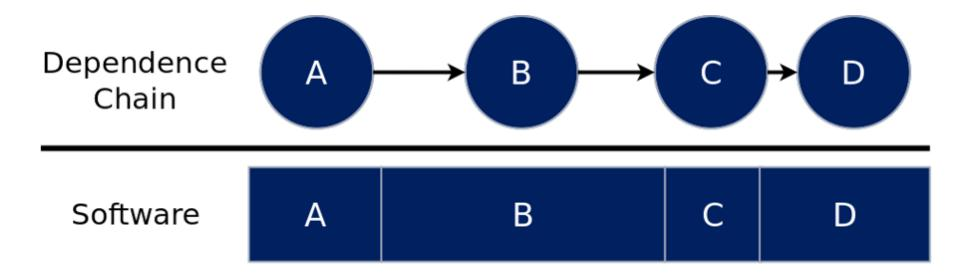


- Which functions to accelerate?
 - What are limiting factors for selection?



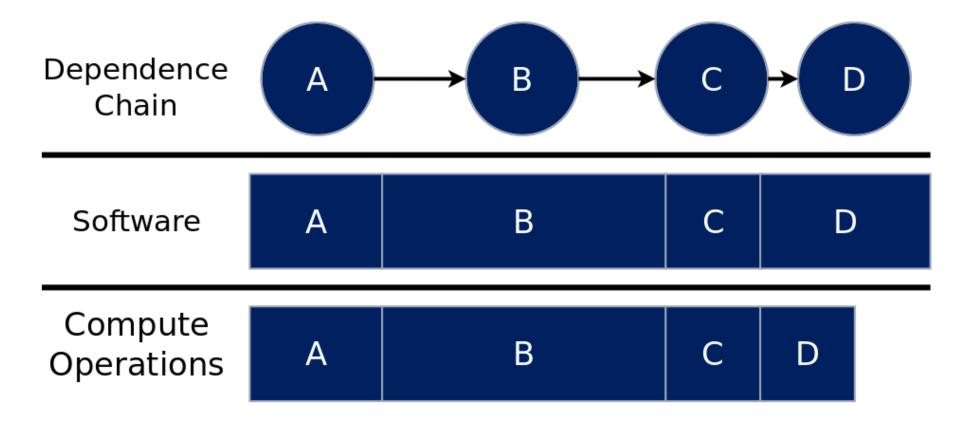


- Which functions to accelerate?
 - What are limiting factors for selection?

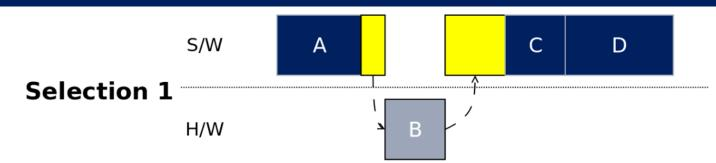




- Which functions to accelerate?
 - What are limiting factors for selection?

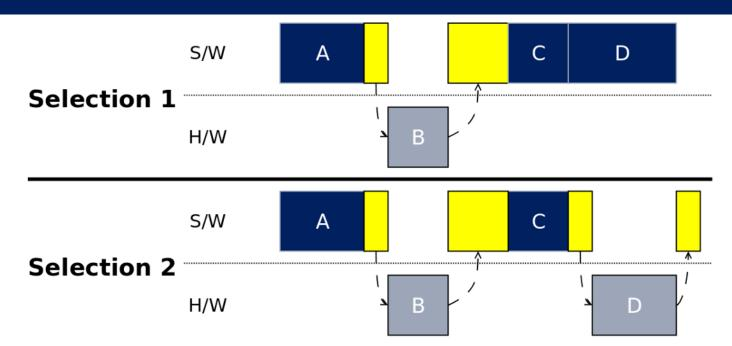






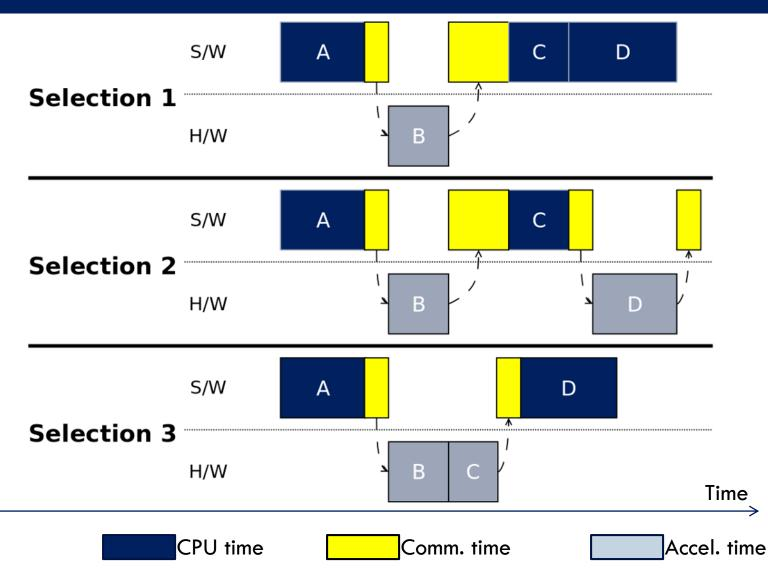












Platform-independent metrics



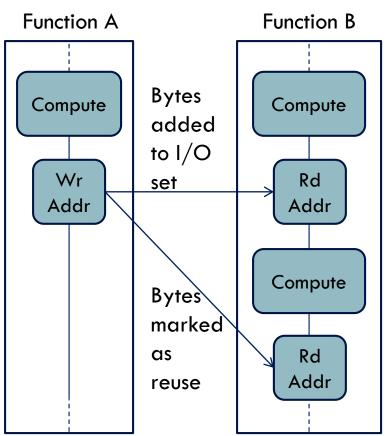
- 13
- Accelerator time and communication time are implementation-dependent!
 - Large design space for implementations
- Early stage design approach: Capture platformindependent metrics as proxy
 - Accelerator time \rightarrow Compute operations
 - Communication Time \rightarrow I/O set of bytes for each function

Capturing Input/Output Set



- 14
- Input/Output set: NOT all memory reads and writes, only unique ones
- □ Biggest challenge: Measuring *unique* communication





Enter Sigil



- Novelty: Sigil measures these metrics *automatically*
 - Classifying communication (unique and total bytes)
 - Compute operations for each function
 - Produces control data flow graph (CDFG) representations
- Revisit the Q: Which functions to accelerate?
 - Apply HW/SW partitioning algorithm to graphs!
 - Goals of algorithm
 - Minimize unique communication
 - Maximizing coverage in HW





Accelerator selection problem

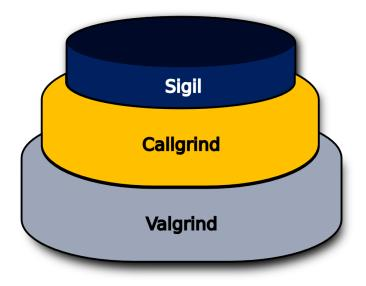
Sigil Overview

- Sigil Methodology for Accelerator Selection
- Partitioning Example
- Building and Running Sigil

Sigil Implementation



- 17
- Implemented into Callgrind
- Works on binary, no source changes
- Can be implemented on any framework. Requires
 - Functions
 - Load/Store addresses
 - Control data flow graph
 - Unique and local communication costs and edges
 - Cache simulation
 - Branch prediction
 - Dynamic binary instrumentation
 - VEX IR generation



Sigil - Binary Instrumentation

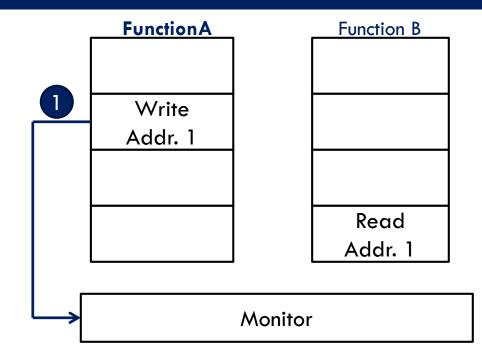



- Why Valgrind?
 - VEX IR provides
 - Abstract compute
 - Abstract load/store
 - Inspect every byte
 - Memory addresses and widths
 - Callgrind provides
 - function calls, returns, et al
 - Multi-platform support
 - Mature Linux support



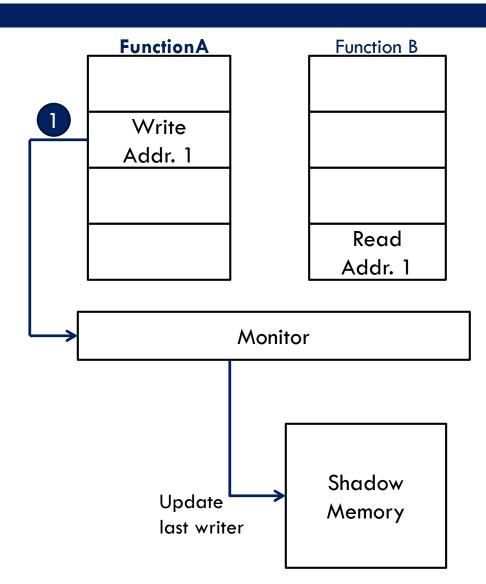




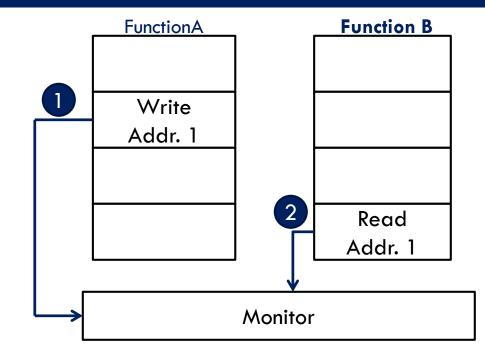







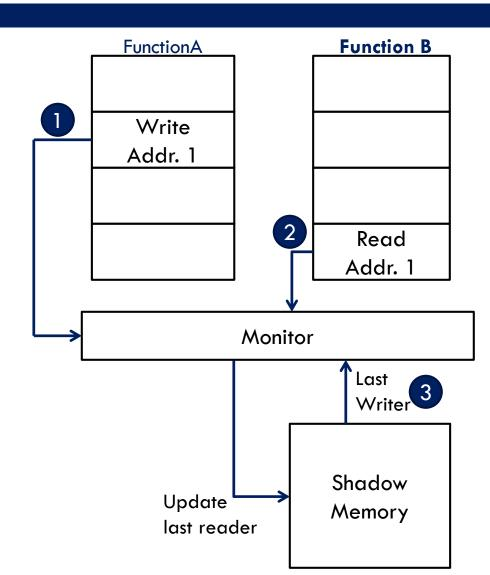




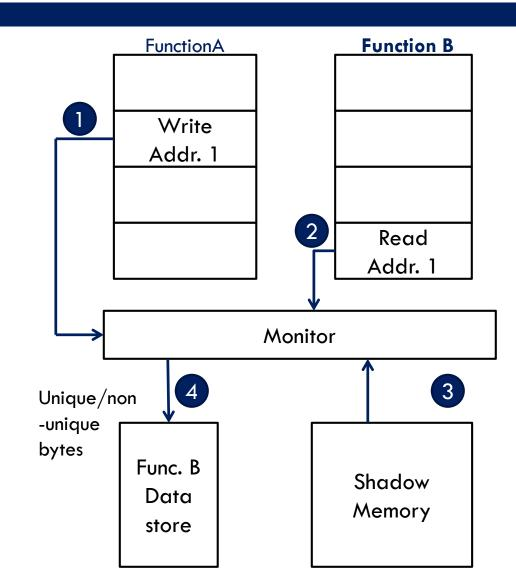


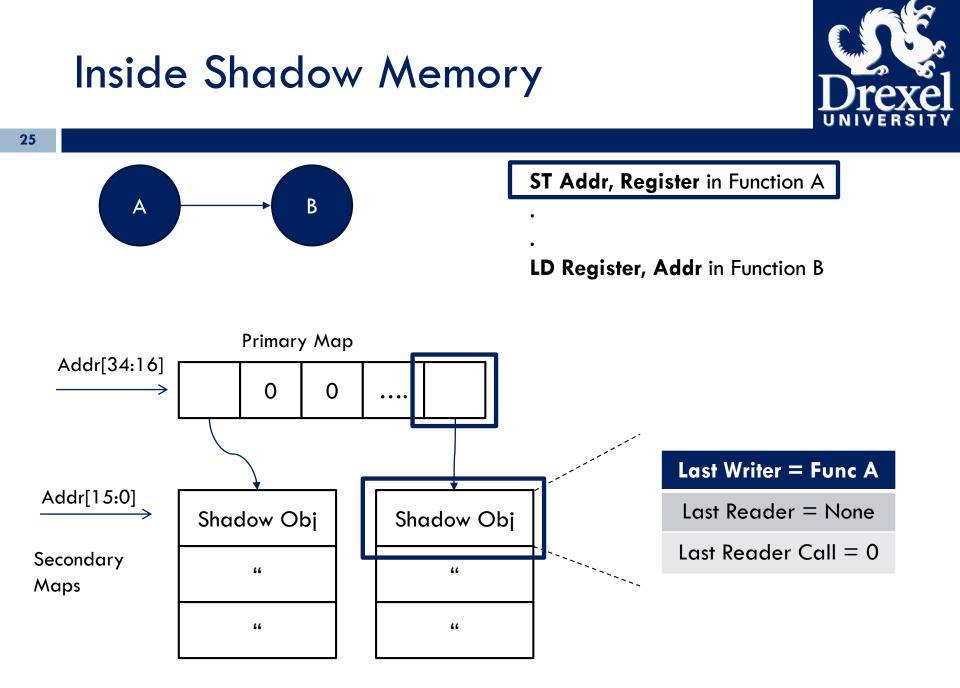






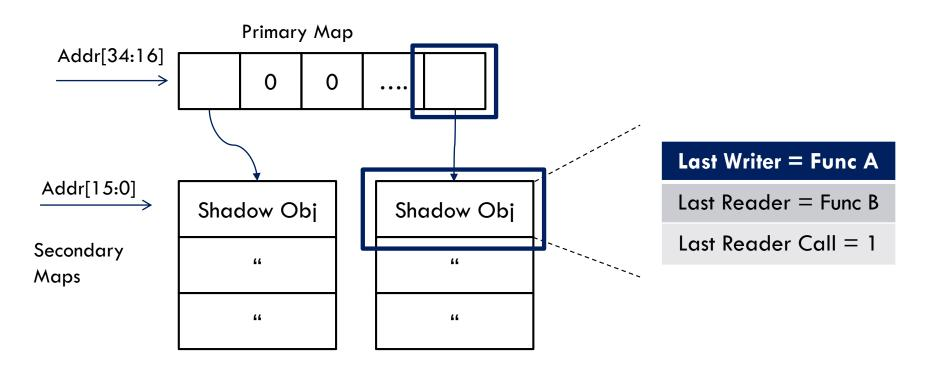






26 ST Addr, Register in Function A





Inside Shadow Memory

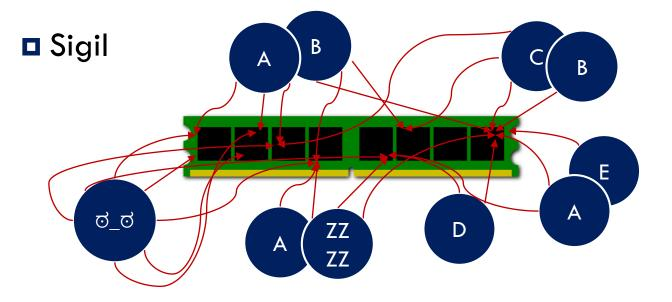


- 27
- Challenges & Considerations
 - Redesigning shadow memory
 - Need to track more state than memcheck
 - Memcheck
 - 1-bit addressable
 - 1-bit valid
 - 1-void* LIVE heap locations
 - Some alignment state
 - Heuristic algorithms developed over time

Inside Shadow Memory



- Challenges & Considerations
 - Redesigning shadow memory
 - Need to track more state than memcheck



Inside Shadow Memory



- 29
- Challenges & Considerations
 - Redesigning shadow memory
 - Need to track more state than memcheck
 - Sigil resources
 - \blacksquare 2GB of user space memory \rightarrow 34GB minimum!
 - +Only need to run once

Outline



Accelerator selection problem

Sigil Overview

Sigil Methodology for Accelerator Selection

- Control Data flow graphs
- Partitioning process
- Partitioning Example
- Building and Running Sigil

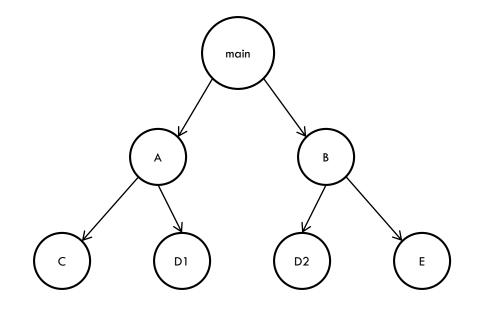
Control Data Flow graphs



□ Function calltrees....

31

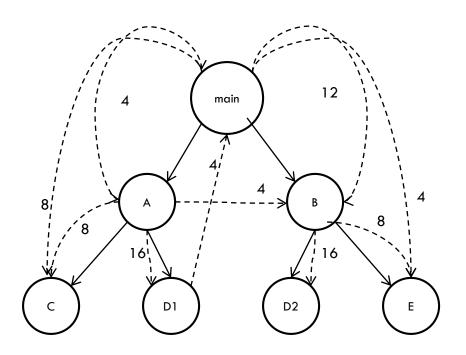
Hierarchical representation of functions in applicationObtained via Callgrind



Control Data Flow graphs



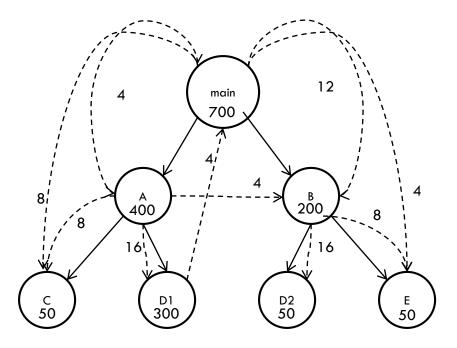
Function calltrees annotated with unique communication flow
 Obtained via Sigil



Control Data Flow graphs



- Function calltrees annotated with unique communication flow
 - Add computation costs in as well
 - Also obtained via Sigil

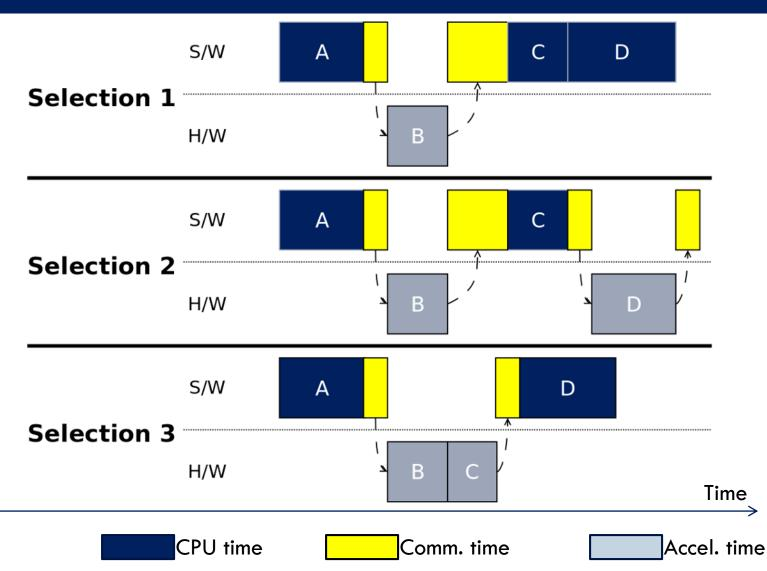


Platform-independent metrics



- 34
- Accelerator time and communication time are implementation-dependent!
 - Large design space for implementations
- Early stage design approach: Capture platformindependent metrics as proxy
 - **\square** Accelerator time \rightarrow Compute operations
 - Communication Time \rightarrow I/O set of bytes for each function

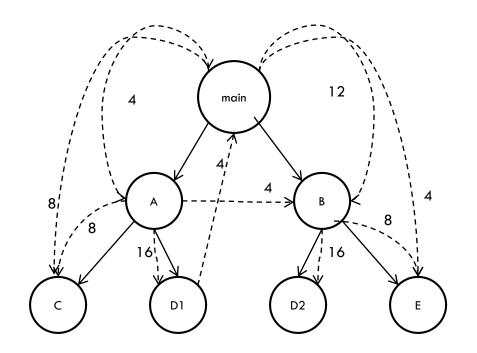




HW/SW partitioning process



How to pick accelerator candidates in hierarchical CDFG?

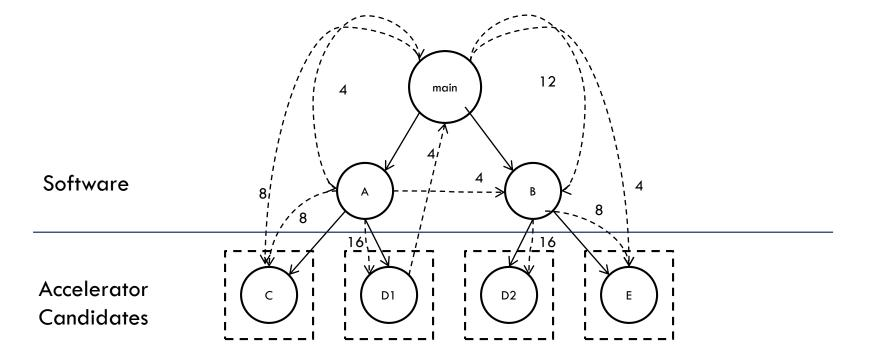


HW/SW partitioning process



□ How to pick accelerator candidates?

Leaf nodes are self contained – Natural candidates
 If coverage of work too low?

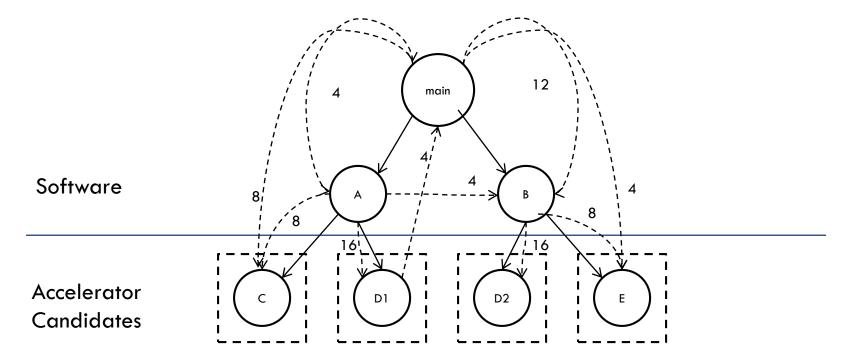


HW/SW partitioning process



□ How to pick accelerator candidates?

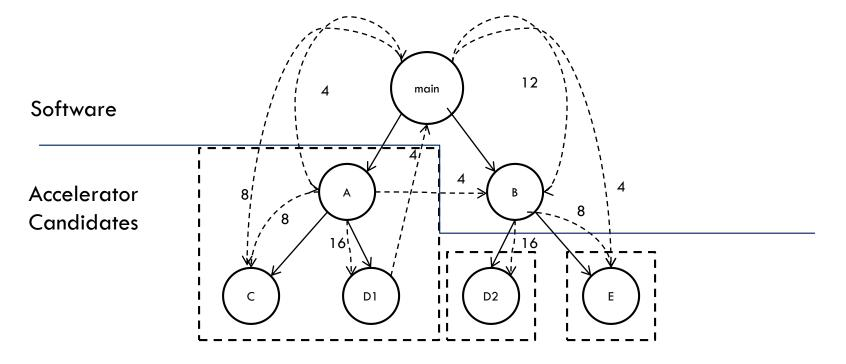
Leaf nodes are self contained – Natural candidates
 Non-leaf nodes? *Include* functionality of sub-calltree



Calculate inclusive costs



- Non-leaf nodes: Merge sub-calltree
 - Inclusive computation costs Add up operations
 - Inclusive communication costs Edges crossing the box



Outline



- Accelerator selection problem
- □ Sigil Overview
- Sigil methodology for accelerator selection

Partitioning examples

In-depth look: 456.HmmerResults: Multiple benchmarks

Building and Running Sigil

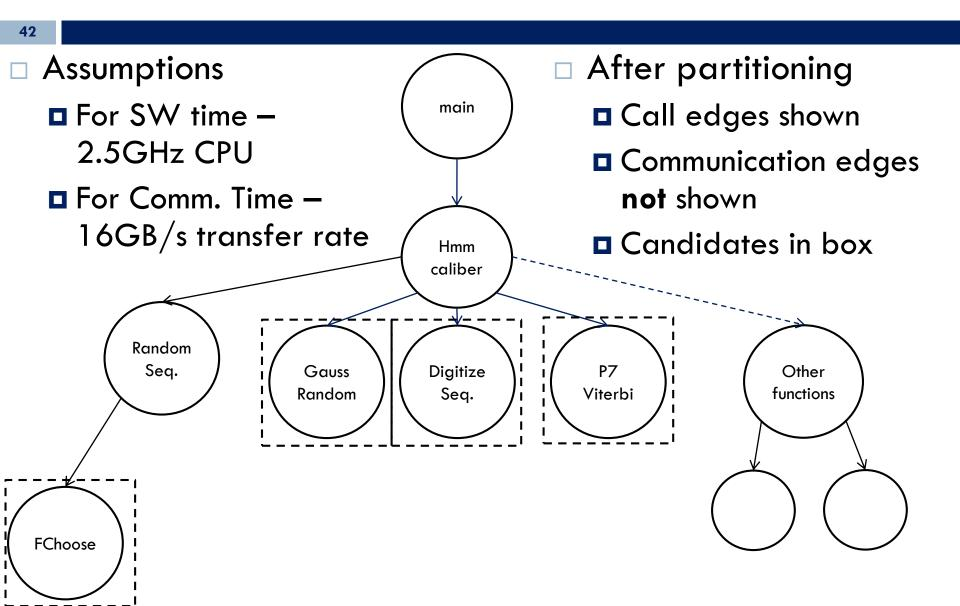
Partitioning algorithm



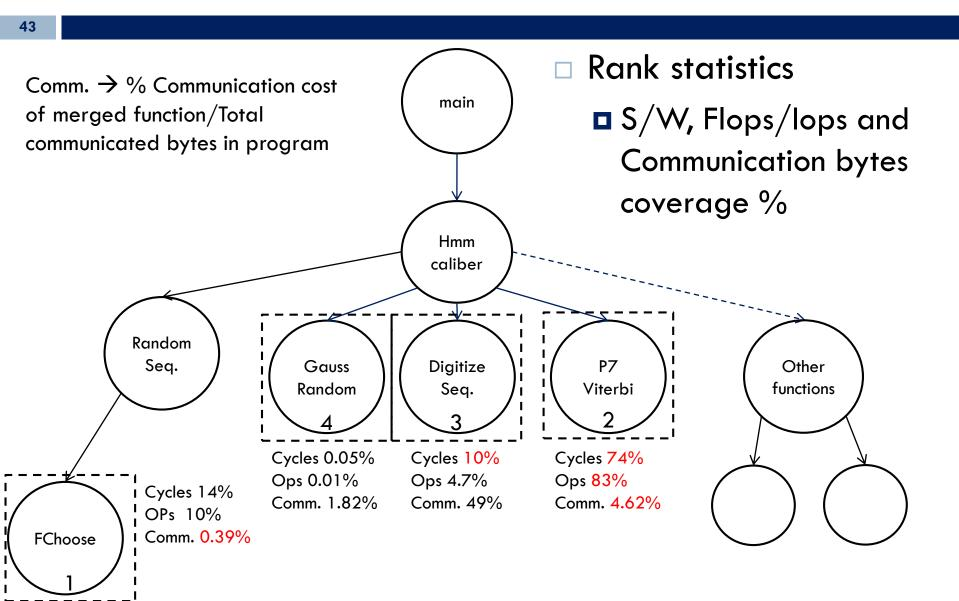
- Employ any partitioning algorithm
 - Existing algorithms
 - Intuitive: Computation to Communication ratio
 - State-of-the-art: Simulated Annealing, Genetic algorithms
 - We use a *demonstrative* algorithm utilizing:
 - software time from Callgrind
 - communication time from Sigil
 - compute time from Sigil
 - Does not indicate amenability of functions

HLS tools show amenability

Partitioning example: Spec 456.Hmmer



Partitioning example: Spec 456.Hmmer



Partitioning Results - PARSEC



Functions from **demonstrative** partitioning for PARSEC benchmarks

Rank	Blackscholes	Freqmine	Dedup
1	String to float	sort	sha1_block_data_order
2	ieee754_exp	FP_Array_scan2*	sha1_block_data_order
3	ieee754_expf	sort	compress2*
4	ieee754_logf	FP_Array_scan2*	write_file*

ieee_754/mul – IEEE "math" library functions

- sha1_block_data_order core of SHA1 calculation
- FP_Array_scan2 Builds "prefix-tree" for frequent pattern mining [1]

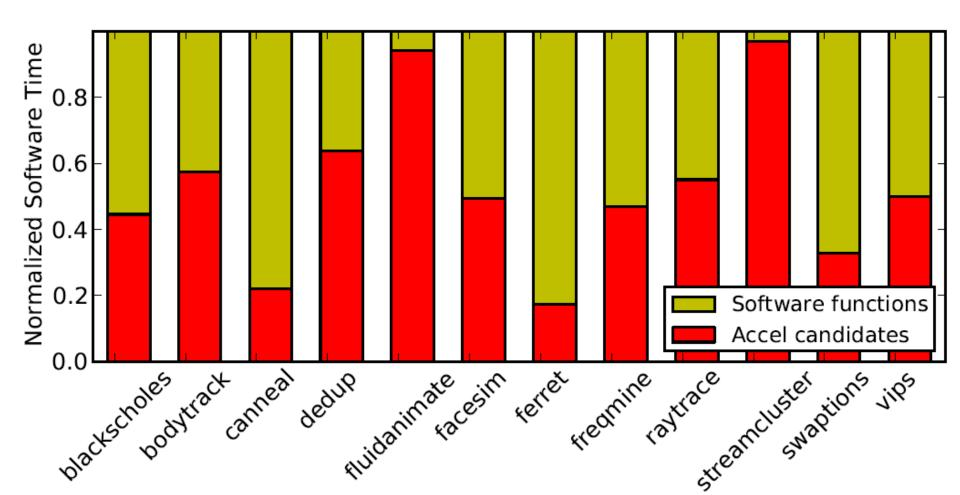
 $* \rightarrow$ merged function

Partitioning Results - PARSEC

45



S/W Coverage with accelerator candidates







- Accelerator selection problem
- Sigil Overview
- Sigil methodology for accelerator selection
- Partitioning examples

Building and Running Sigil

Getting Sigil

- Available open source
 - **git clone** <u>https://github.com/snilakan/Sigil</u>
 - Documentation included

- Tested and validated in Linux
 - Officially tested distros: CentOS6, Ubuntu 12.04 LTS, Ubuntu 14.04 LTS
 - Supported by any system supported by Valgrind (3.10.1)



Building Sigil

Automated script

- Checks dependencies and builds Valgrind with Sigil/Callgrind
- Configures post processing scripts
- Manual build process
 - Autotools build process basically building Valgrind
 - \$./autogen.sh
 - \$./configure
 - ∎\$ make

Small path modifications in post processing scripts

See documentation

Running Sigil

49

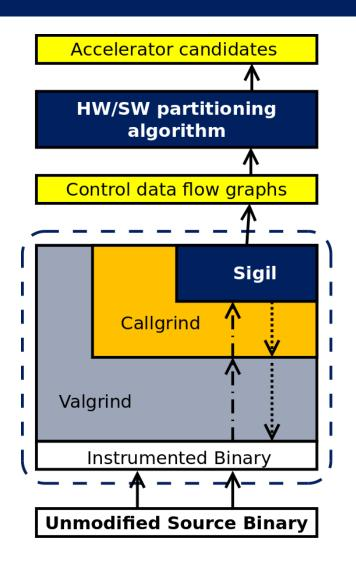
Compile user program with debug flags

Generate **CDFG**s

- \$./run_sigil.sh my_binary
- Outputs sigil.totals.out-#
 - Thread #

Partitioning the graph

- Post-processing not part of Sigil
- \$./aggregate_costs.py -help
- Our example partitioning algorithm
- Can plug in your own partitioning algorithm!





Running Sigil - Caveats



- Before we begin...
 - \$./run_sigil.sh
 - Just a wrapper for typical usage of Sigil
 - May have to tweak built-in options
 - e.g. --separate-callers=#
 - Essentially specifies max nested function calls
 - Callgrind option
 - Bounded by (Val/Call)grind's abilities
 - Usually memory allocation problems, if any at all

Now, don't be a stranger!

Please contact us with issues or suggestions!

Sigil Output



□ Sample output from FFT kernel in Parsec 3.0 / SPLASH2x

□ ...top of file

SUMMARY:				
Total Memory Reads(bytes):	329263019	Total Memory W	rites(bytes): 19	2147336
Num SMs: 67	Num funcinsts: 52	25	Memory for S	M(bytes): 2810
TREE DUMP				
FUNCTION NUMBER, FUNC INST	NUM Children 2 Numb	oen of calls		
1, 0, True, 1	Nom, children?, Num	Ser OI Calls		
2, 0, True, 1				
3, 0, False, 1 4, 0, True, 1				
5, 0, False, 1				
6, 0, False, 1				
7, 0, False, 1				
8, 0, True, 1 9, 0, False, 2				

Sigil Output



□ Sample output from FFT kernel in Parsec 3.0 / SPLASH2x

…meanwhile way below…

DATA DUMP			
THREAD NUMBER	FUNCTION NUMBER	FUNC_INST NUM	FUNCTION NAME
1	1	0	0x00000000001420
0	30000	0	NO PRODUCER
1	19	0	_dl_add_to_namespace_list
1	158	0	0x0000000004019ac
1	102	0	_dl_init
1	2	0	dl start
0	30000	0	NO PRODUCER
0	20000	0	SELF
1	67	2	do_lookup_x
1	4	0	_dl_sysdep_start
1	65	0	_dl_relocate_object
1	67	0	do_lookup_x
1	60 61	0	_dl_check_map_versions match_symbol

Sigil Output

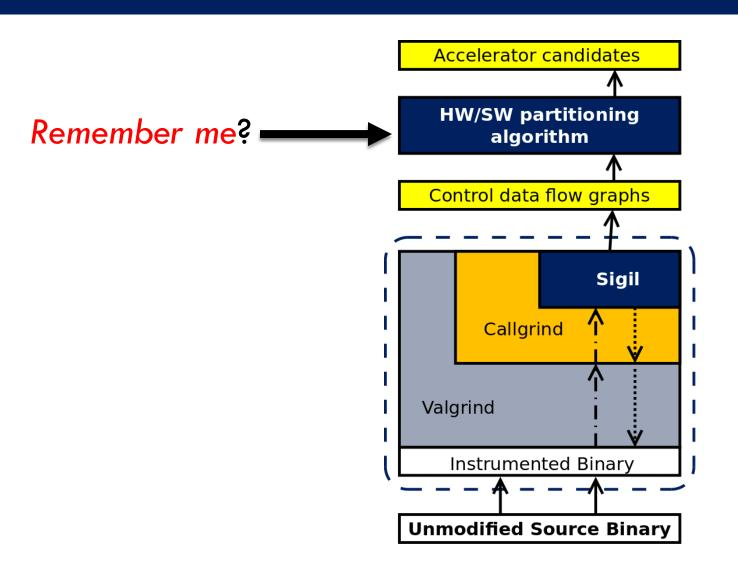


- Sample output from FFT kernel in Parsec 3.0 / SPLASH2x
 - Interesting, but not very clear on its own
- Gives us:
 - Communication edges
 - Classified communication counts
 - Compute counts
 - Some tool usage stats



- Let's do something with this data!
- Partition call-tree (from Callgrind) with communication and computation costs (from Sigil)
 - Create call-tree (with Callgrind)
 - \$ vg-in-place --tool=callgrind --cache-sim=yes --branch-sim=yes my_binary
 - Read in the data and make partitioning choices









- Let's do something with this data!
- Partition call-tree (from Callgrind) with communication and computation costs (from Sigil)

Create call-tree (with Callgrind)

- \$ vg-in-place --tool=callgrind --cache-sim=yes --branch-sim=yes my_binary
- Read in the data and make partitioning choices
 - Our demonstrative partitioning script is included

Example use:

\$./aggregate_costs_gran.py .../sigil.totals.out-1 --trim-tree --cg-file=.../callgrind_output_file --gran-mode=metric > my_postprocessed_workload.txt

57



□ Let's do something with this data!

240	0	InitX	* 1	34873399	0
247	0	drand48	* 524288	31981568	0
248	0	erand48_r	* 524288	27787264	0
249	0	drand48 iterate	* 524288	10485760	0
250	0	InitU	* 1	137110	515
253	0	sincos	* 512	126645	0
257	0	cos_avx	* 512	57930	0
255	0	sin avx	* 512	55915	0
192	0	malloc	* 7	58780	0
193	0	malloc_hook_ini	* 1	57592	0
194	0	ptmalloc_init.part.8	* 1	56386	0
195	0	dl_addr	* 1	56056	0
226	0	printf	* 13	19130	0
227	0	vfprintf	* 13	18841	0
Trimming	tree				
Func num	Func Inst	Function name	Numcalls	Instrs	Flops
Uppertree	Software Ti	ime (Cycles): 103725108.000000			
Bottom no	des Software	e Time (Cycles): 232096483.000000			
247	0	drand48	* 524288	31981568	0
253	1	sincos	* 262144	63651539	0
275	0	FFT1DOnce.constprop.2	* 1024	109542372	0
250	0	InitU	* 1	137110	515
272	0	Transpose	* 3	4277835	0
195	0	dl addr	* 1	56056	0
~					



58

□ Let's do something with this data!

Trimmin Func nu	ng tree um Func 1	 Inst Function name	Numcalls	Instrs	Flor
Uppertr	ree Softwar	re Time (Cycles): 103725108.000000			
Bottom	nodes Soft	tware Time (Cycles): 232096483.000000			
0.45	<u>,</u>		+ 504000	04 0 04 5 6 0	
247	0	drand48	* 524288	31981568	0
253	1	sincos	* 262144	63651539	0
275	0	FFT1DOnce.constprop.2	* 1024	109542372	0
250	0	InitU	* 1	137110	515
272	0	Transpose	* 3	4277835	0
195 ~	0	_dl_addr	* 1	56056	0

and we finally have our merged, leaf node candidates, from our demonstrative algorithm!





- 59
- We plan on releasing results from SPEC, PARSEC, BioBench and more
- Improving interface and documentation
 Under the hood overhaul
- Commonality of functions between applications
 Area may be free, design and verification are not
- Need more applications!
 - Run Sigil on your workload and tell us what you find

Wrap Up



🗆 Available

- **git clone** <u>https://github.com/snilakan/Sigil</u>
- <u>http://dpac.ece.drexel.edu/current-research-projects/sigil/</u>
- Contact: michael.d.lui@drexel.edu

Demo Later

Related Publications

- "Platform-independent Analysis of Function-level Communication in Workloads", Siddharth Nilakantan and Mark Hempstead, IISWC 2013
- "Metrics for Early-Stage Modeling of Many-Accelerator Architectures", Siddharth Nilakantan, Steven Battle and Mark Hempstead, CAL July-Dec 2012

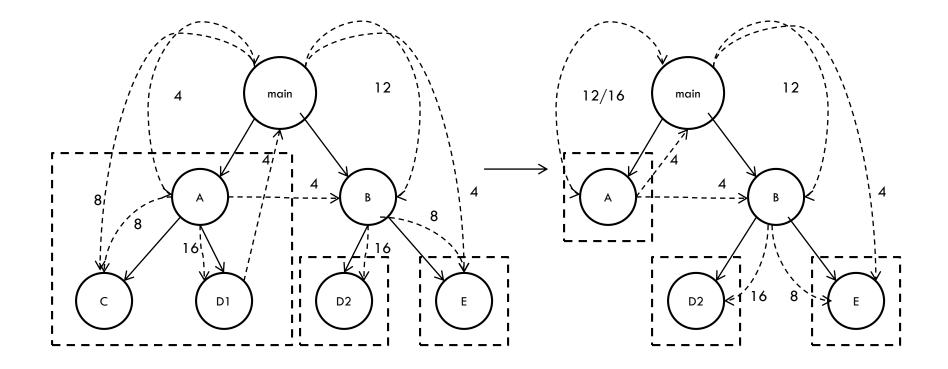
BACKUP SLIDES

Partitioning steps





- □ First, use a metric to compare nodes against parents
 - Merge nodes when parents make better candidates
- Second, rank leaf nodes by same metric



Metric for merging & ranking



63

Breakeven-speedup

- Minimum factor of computational acceleration, given communication
- For calculation of communication; we can plug in a transfer rate

